

Clinic Informations

Warszawa, Polska

Competition 5 Officials IJF Kata's
Nage-No-Kata
Katame-No-Kata
Ju-No-Kata
Kime-No-Kata
Kodokan Goshin-Jutsu



Uniform info

Competitors: judogi and back number

according to IJF,

black belt 20/30cm,

white T-shirt for women.

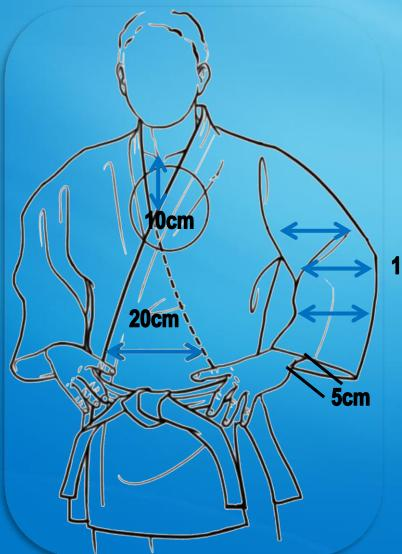
Kata Judges: navy blue jacket, dark grey trouser

white shirt, EJU/IJF kata judge tie,

black socks and shoes

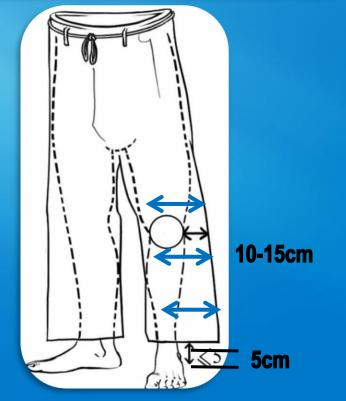


Judogi Size



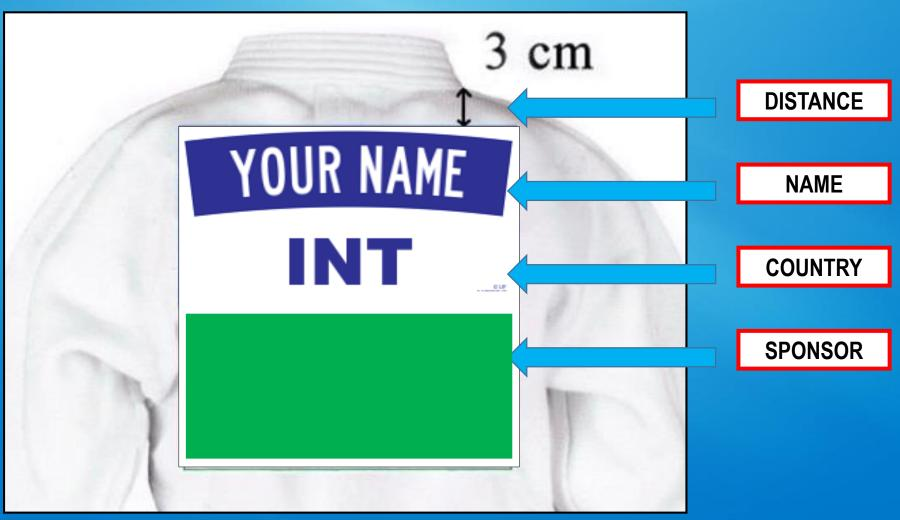
20-30cm (k/s/r/r)

10-15cm



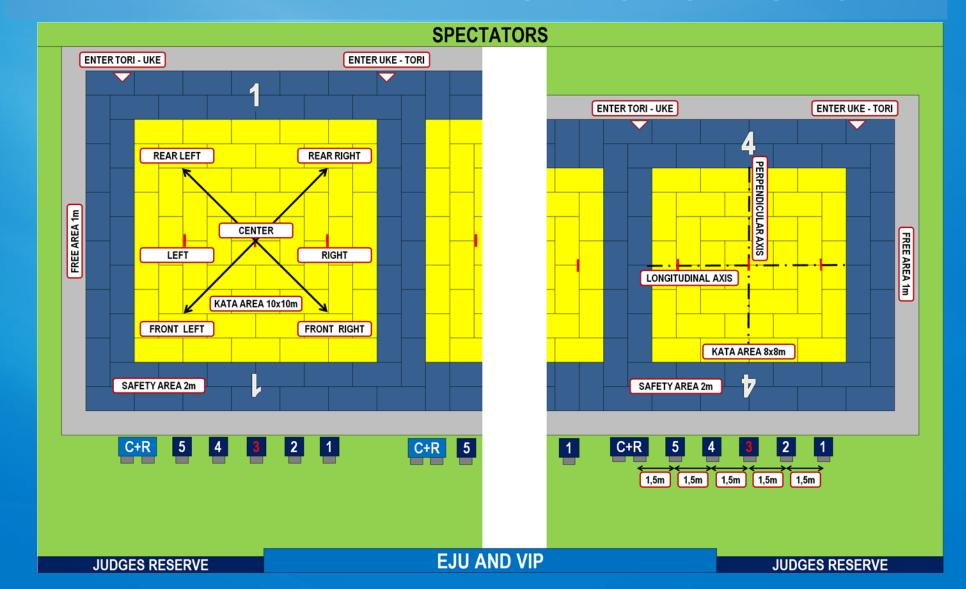


Back Number





Info Kata-tatami





Kata result

Kata result:

the result for one pair is the sum of the points for each technique.

Technique result:

the maximum and minimum point for each technique will be cancelled.

Fluidity, course and rhythm is included in each technique.

For every technique without big mistake: min 5 For every technique without forgotten: min 1

Evaluation Model

10	perfect		
9	almost perfect	1 small	
8	very good	2 small	
7	good	1 medium	
6	almost good	1 small and 1 medium	
5	enough	2 small and 1 medium	
		1 big	when you see a big mistake
4	almost enough	1 big and 1 small	
3	poor	1 big and 2 small	
2	very poor	1 big and 1 medium	
1	bad	1 big, 1 medium and 1 small	
1	very bad	1 big, 1 medium and 2 small	the rules
0	very bad	1 forgotten	when you see a forgotten



Forgotten (F)

Omitted technique.

Reverse starting: in opening ceremony and each technique big mistake.

Change the sequence of the techniques: each technique changed in sequence is forgotten.

Maximum one X



Wrong Technique (B)

The execution of the principle is incorrect or wrong technique. Reverse position tori – uke, for each technique (forgotten reverse starting position).

Losing of control, each technique.

Losing the belt, each technique.

Losing the weapons, each technique (kime and goshin).

Perform the technique twice the same side (nage).

Maximum one X



Medium Mistake (M)

Starting position.

Distance tori-uke.

The bow.

The correct way: one or more elements of the principle are not applied in the correct way.

Effectiveness, realism and fluidity, each technique.

Losing protection and bandages: in closing ceremony.

Judogi, obi, T-shirt and backnumber: in opening and closing ceremony.

Maximum one X



Small Mistake (S)

Maximum two X



Correction Value (Halved Point)

Correction Value (Introduced for WC 2017).

At the end of each technique the Judge has the possibility to leave the point as it is or to add or remove 0,5 points to the final score writing in the scoring card a "+" or a "-" in a dedicate column.

The "IJF Kata evaluation rules 2015" don't change

Maximum one + or -



Correction Values

For each technique Judge can increase or decrease for 0,5 point their scores.

- + mean add 0,5 point
- mean decrease 0,5 point

Maximum one digit '+' or '-' can be empty.



Injury, illness or accident

When Tori or Uke is unable to continue because of injury, illness or accident during the execution of the Kata, the couple will be considered out of competition.

In case of Minor injury like bloody wound, broken nail or a problem with contact lenses, according to the decision of the judges, the Kata execution will be stopped and the athlete will be assisted by a Doctor out of the competition area.

The competition will continue and the couple will repeat entirely the Kata soon after the last called couple.



Minor Injury

In case a new Minor injury happens at the same athletes during the second execution of Kata, the couple will be considered out of competition.

In the case that Minor injury happens after a forgotten technique, the couple will be considered out of competition.



Situations not covered

Where any situation arises which is not covered by these rules,

it shall be dealt with and a decision will be given by the Kata-commission.

How to give points

Elements to be observed	Kind of mistake		
Preparation. Movement to the start.	Small/Medium		
Position, distance.			
Action and reaction.	Small/Medium		
Result, release.	Small/Medium		

Example: technique.

Start:

whem tori release the technique before

End:

whem tori release the technique

Opening ceremony

Elements to be observed	Kind of mistake
Movement, position, distance 600cm.	Small/Medium
Judogi, obi, back number control.	
Bow, shomen, partner.	Small/Medium
Movement to shizen-hontai 400cm.	Small/Medium

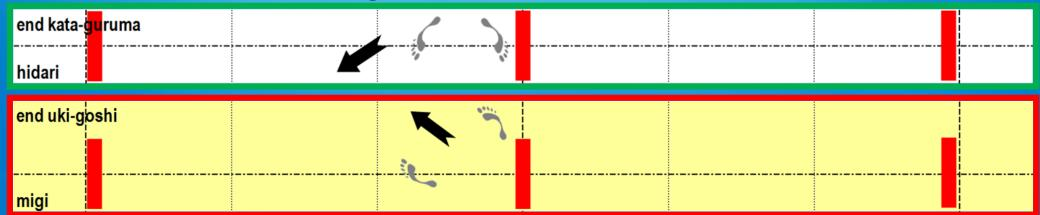
Example: bow.



Nage-no-kata

Elements to be observed	Kind of mistake
Movement (sliding), position tori,	Small/Medium
distance uke, 30, 60, 90, 200cm.	
Action and reaction.	Small/Medium
Result (ukemi), release.	Small/Medium

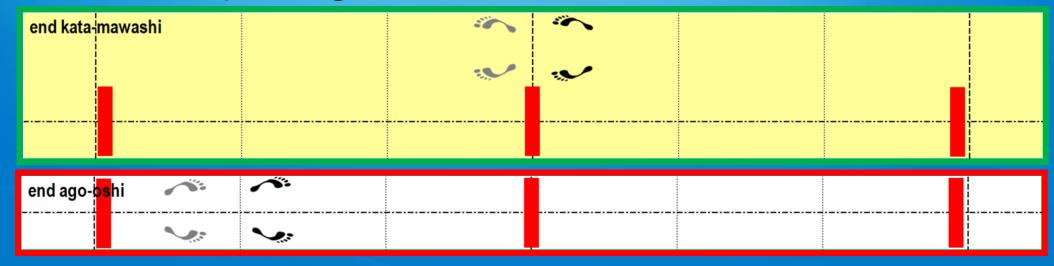
Example: uki-goshi



Ju-no-kata

Elements to be observed	Kind of mistake
Movement (sliding).	Small/Medium
Position tori, distance uke.	
Action and reaction.	Small/Medium
Result (give up 1), release.	Small/Medium

Example: ago-oshi.



Kodokan goshin-jutsu

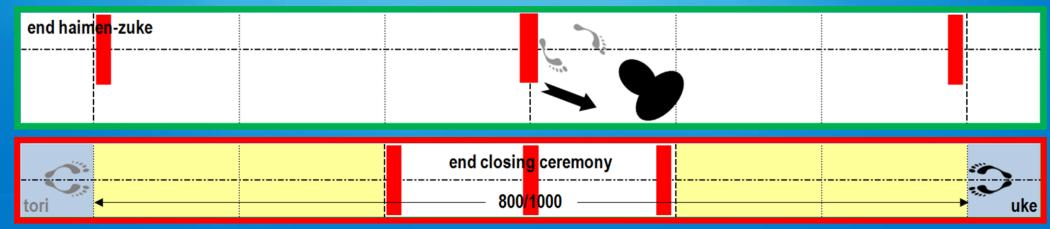
Elements to be observed	Kind of mistake
Movement (natural).	Small/Medium
Position tori, distance uke.	
Action uke and reaction tori (kiai).	Small/Medium
Result (give up 2, ukemi, kick), release.	Small/Medium
Example: furi-age.	

en	d nana <mark>m</mark> e-tsuki		1			
			.	J.		
		n				
L						
en	d furi-age					
				1		
						

Closing ceremony

Elements to be observed	Kind of mistake
Movement, position, distance 600cm.	Small/Medium
Judogi, obi, back number control.	
Bow, partner, shomen.	Small/Medium
Release kata zone.	Small/Medium

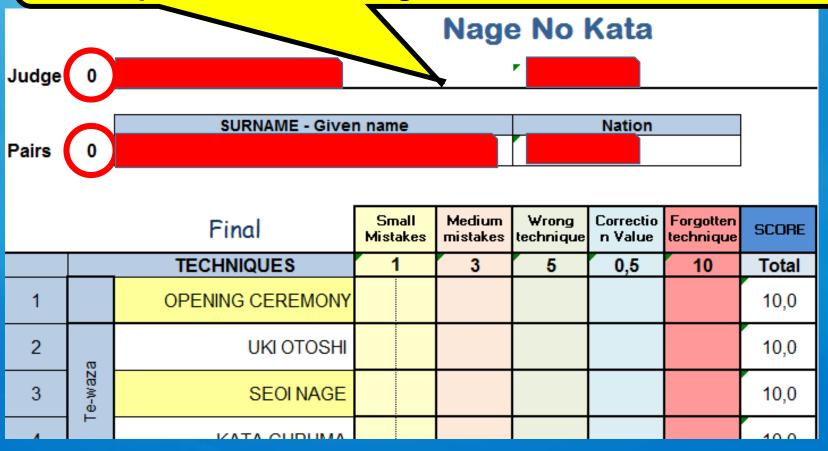
Example: bow





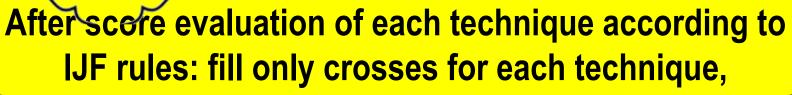
Score sheet: name

Check on each sheet pairs names or sequence number at the top of the form. Judges has to check is own name.





Score sheet: points



SUR

Final

TECHNIQUES

OPENING CEREMONY

UKI OTOSHI

SEOI NAGE

KATA GURUMA

ame

Small

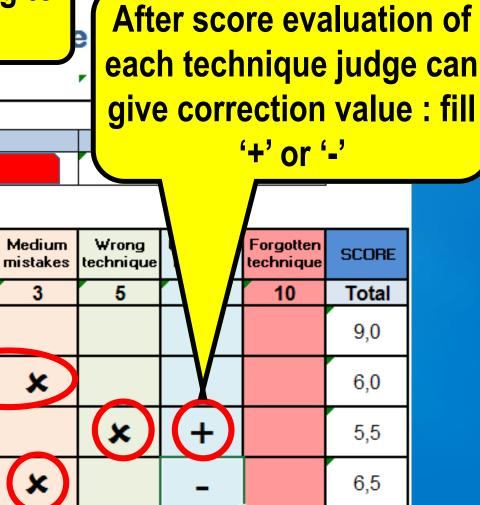
listakes

Judge

Pairs

2

e-waza





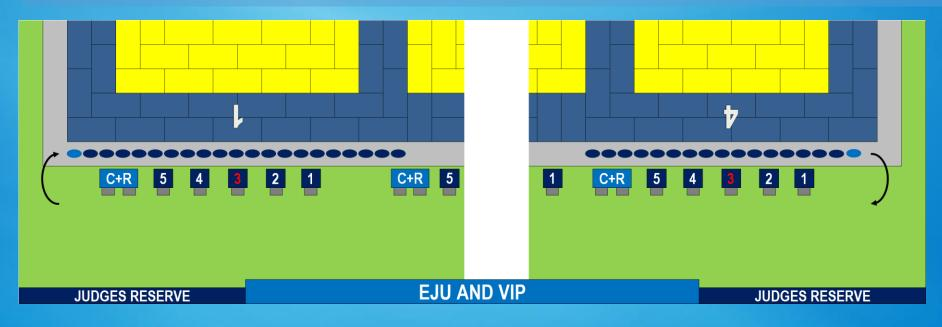
Score sheet: changing

Black circle on the cross in case of mistake, than sign close to the circle and put the cross on correct place Judge SURNAME - Given name **Pairs** Forgotten Small Media Correctio Final **SCORE** Mistakes mistal que n Value technique **TECHNIQUES** 0,5 10 Total × OPENING CEREMONY 9,0 **UKI OTOSHI** 6,0 e-waza 3 x **SEOI NAGE** 5,5 x KATA GURUMA 6,5 4

Hall presentation **SPECTATORS** WARMING UP LUNCH TOILET PODIUM FLAG C+R 5 FIRST AID COFFEE **EJU AND VIP** JUDGES RESERVE **JUDGES RESERVE**



Kata-judge presentation



Before the start of the kata competition.

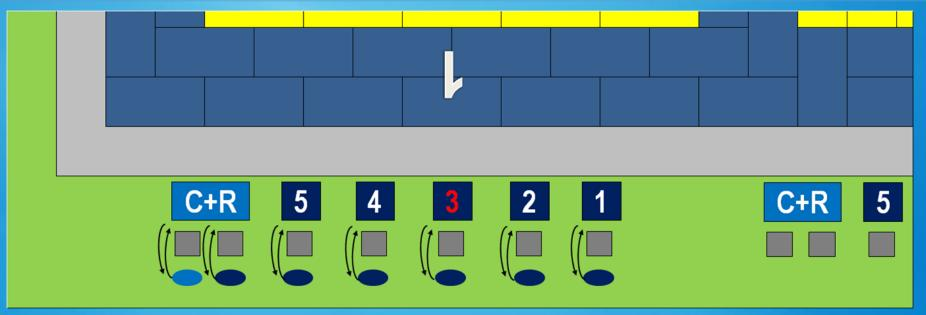
One line face to the spectators.

The responsible give the REI.

Same at the end of the kata competition.



Kata opening



On the table face to the public, REI (head judge) bow.

The judges take place on the tables (left).

The competitors left and right, behind the mat.

Start: head judge in standing position, arms open.

Same bow at the break and the end of the kata.



Available on



https://sites.google.com/site/mykatawebsite/page-4

https://sites.google.com/site/mykatawebsite/page-4